# **RSIC-DC04 Installation Guide**

# **WOOD – STEEL – CONCRETE**



Acoustical Surfaces, Inc. A Master Distributor for PAC INTERNATIONAL, INC.



## **STOP NOISE ACOUSTICAL** SURFACES, INC.

Celebrating Over 40 Years - SOUNDPROOFING, ACOUSTICS, NOISE & VIBRATION SPECIALISTS! 952.448.5300 | 800.448.0121 | sales@acousticalsurfaces.com | www.acousticalsurfaces.com

# **RSIC-DC04 Installation Guide Cont.**

## **RSIC-DC04 Isolator Spacing and Load:**

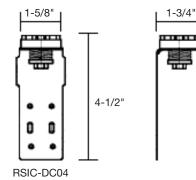
- Maximum Acoustical Design Load: 36 lbs. per isolator
- Maximum Spacing allowed: 48" x 48" oc.
- Deflection: 0.236" (6mm) @ 36lbs



## Approved Fasteners:

- **RSIC-DC04 to Wood**: #8 x 2-1/2 inch minimum size coarse thread screw. (Recommended #12 or #10 x 2-1/2 inch hex head).
- RSIC-DC04 to Steel: #8 x 1-5/8 inch minimum size fine thread screw. (Recommended #12 or #10 x 2-5/8 inch hex head).
- RSIC-DC04 to Concrete: Minimum 120 lbs. Ultimate, Sheer and Pullout, or fastener with equal load capabilities.
- 3/16" x 2" Ramset Redi-Drive Anchor
- 3/16" x 2" Drive Spike
- 3/16" x 2-1/2" Tapcon

 $\rm DO$  NOT fasten Resilient Sound Isolation Clips (RSIC-DC04) to framing members with nails. Use only approved fasteners.



## **RSIC-DC04** Dimensions:

- RSIC-DC04 Clip 4-1/2" tall
- RSIC-DC04 Clip 1-5/8" wide
- RSIC-DC04 Clip 1-3/4" deep

# STOP NOISE

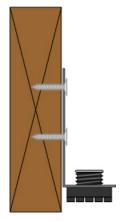
## **STOP NOISE ACOUSTICAL** SURFACES, INC.

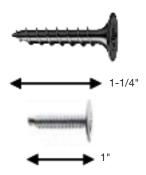
*Celebrating Over 40 Years* – SOUNDPROOFING, ACOUSTICS, NOISE & VIBRATION SPECIALISTS! 952.448.5300 | 800.448.0121 | sales@acousticalsurfaces.com | www.acousticalsurfaces.com

# **RSIC-DC04 Installation Guide Cont.**

## **RSIC-DC04** Isolator Spacing and load:

- Maximum Acoustical Design Load: 36 Lbs per isolator
- Maximum Spacing allowed: 48" x 48" oc.
- Deflection: 0.236" (6mm) @ 36lbs



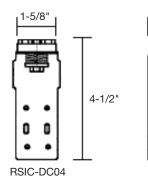


1-3/4"

#### **Approved Fasteners:**

- RSIC-DC04 to Wood: 2 ea #6 x 1-1/4 inch minimum coarse thread screw
- RSIC-DC04 to Steel: 2 ea # 8 x 1 inch minimum fine thread screw

**DO NOT** fasten Resilient Sound Isolation Clips (RSIC-DC04) to framing members with nails. Use only approved fasteners.



## **RSIC-DC04** Dimensions:


- RSIC-DC04 Clip 4-1/2" tall
- RSIC-DC04 Clip 1-5/8" wide
- RSIC-DC04 Clip 1-3/4" deep



## **STOP NOISE** ACOUSTICAL SURFACES, INC.

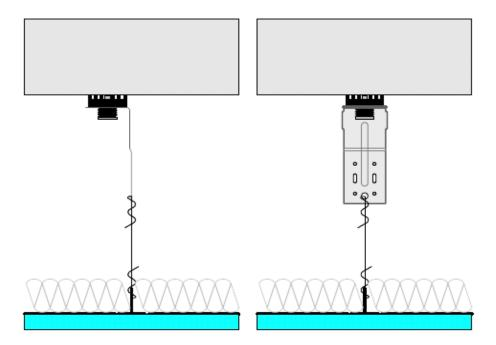
*Celebrating Over 40 Years* – SOUNDPROOFING, ACOUSTICS, NOISE & VIBRATION SPECIALISTS! 952.448.5300 | 800.448.0121 | sales@acousticalsurfaces.com | www.acousticalsurfaces.com

# **RSIC-DC04 Installation Guide Cont.**



## **Ceilings: Wood or Steel Framing:**

- Resilient Sound Isolation Clip (RSIC-DC04) shall be 24 inches by 48 inches on center maximum.
- Fasten the Resilient Sound Isolation Clip (RSIC-DC04) to the structure members with approved fasteners.
- Ensure the internal metal ferrule is tight to the framing member.
- Locate the first and last row of RSIC-DC04 clips within 8 inches from the wall.
- Min. 12 Ga annealed hanger wire tied through the existing 1/4" hole in the vertical leg of the RSIC-DC04 clip.
- When using tie wire attached to the RSIC-DC04 clip to hang a drywall grid ceiling follow the installation instruction provided by the manufacturer of the grid ceiling system.



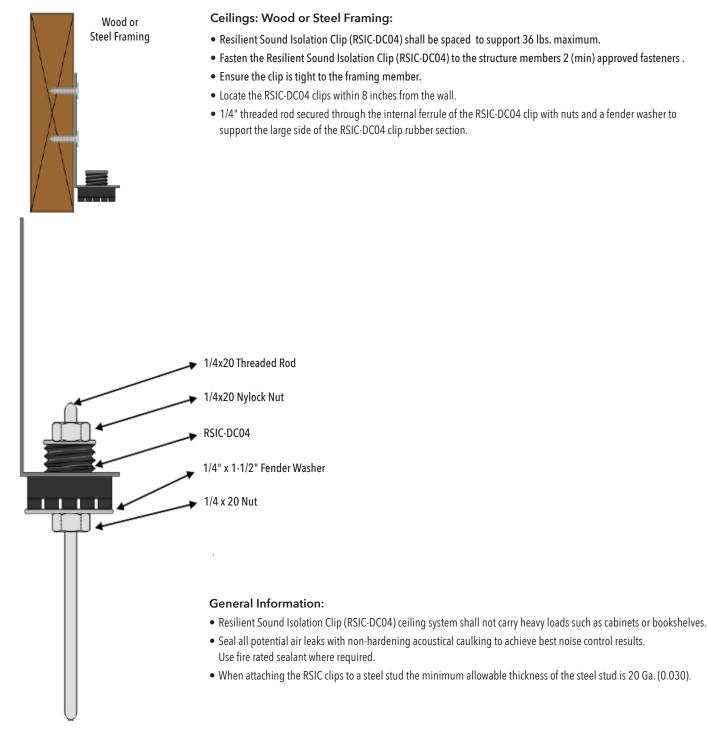
## **General Information:**

- Resilient Sound Isolation Clip (RSIC-DC04) ceiling system shall not carry heavy loads such as cabinets or bookshelves.
- Seal all potential air leaks with non-hardening acoustical caulking to achieve best noise control results. Use fire rated sealant where required.
- When attaching the RSIC clips to a steel stud the minimum allowable thickness of the steel stud is 20 Ga. (0.030).

## **STOP NOISE ACOUSTICAL** SURFACES, INC.

Celebrating Over 40 Years – SOUNDPROOFING, ACOUSTICS, NOISE & VIBRATION SPECIALISTS! 952.448.5300 | 800.448.0121 | sales@acousticalsurfaces.com | www.acousticalsurfaces.com

# **RSIC-DC04 Installation Guide Cont.**



## **STOP NOISE ACOUSTICAL** SURFACES, INC.

Celebrating Over 40 Years – SOUNDPROOFING, ACOUSTICS, NOISE & VIBRATION SPECIALISTS! 952.448.5300 | 800.448.0121 | sales@acousticalsurfaces.com | www.acousticalsurfaces.com

Applications Recommendations for Ceilings Wood, Steel or Concrete

INSTALLING RESILIENT SOUND ISOLATION CLIPS (RSIC-DC04) FOR 2 LAYERS 5/8" GYPSUM BOARD TYPE C RSIC-DC4 CLIPS AT 24" X 48" O.C. MAX.

<u> </u>					
0	۲	0	0	0	0
0	۲		۲		۲
0	<b>0</b>			0	0
	٥		۲	0	0
0	۲	٢	۲		0
0	0	۲	۲	0	0
0	۲	0	0	۲	۲
0	0	0		0	0
0	0		۲		0
0			۲	۲	0
0	0	1	0	0	0

## ACOUSTICAL SURFACES, INC.

**STOP** NOISE

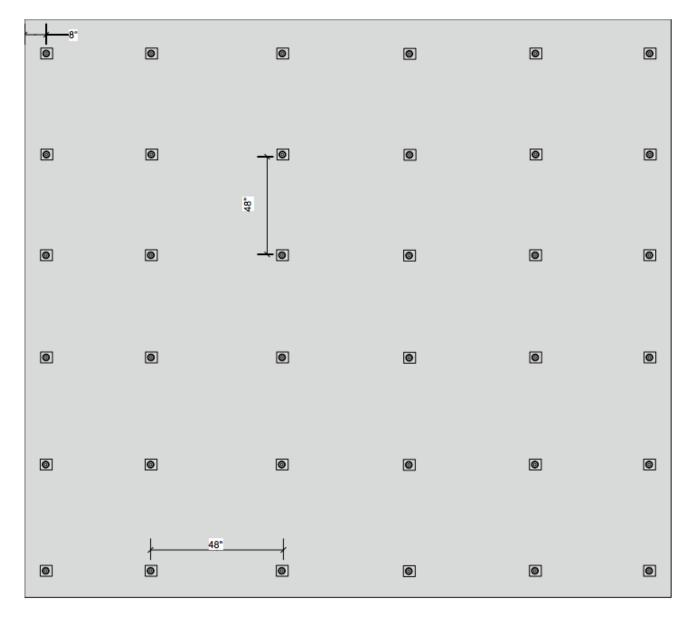
PAGE 6

Celebrating Over 40 Years - SOUNDPROOFING, ACOUSTICS, NOISE & VIBRATION SPECIALISTS! 952.448.5300 | 800.448.0121 | sales@acousticalsurfaces.com | www.acousticalsurfaces.com

Applications Recommendations for Ceilings Wood, Steel or Concrete

INSTALLING RESILIENT SOUND ISOLATION CLIPS (RSIC-DC04) FOR 1 LAYER 5/8" GYPSUM BOARD TYPE C

RSIC-DC4 CLIPS AT 48" X 48" O.C. MAX.



## ACOUSTICAL SURFACES, INC.

**STOP** NOISE

тм

PAGE 7

*Celebrating Over 40 Years* – SOUNDPROOFING, ACOUSTICS, NOISE & VIBRATION SPECIALISTS! 952.448.5300 | 800.448.0121 | sales@acousticalsurfaces.com | www.acousticalsurfaces.com

# **RSIC-DC04 Clip Warranty**



## Members of the International Code Council

## WARRANTY DISCLAIMER AND LIMITATION LANGUAGE

#### NO EXPRESS OR IMPLIED WARRANTIES

THERE IS NO WARRANTY, REPRESENTATION OR CONDITION OF ANY KIND, AND ANY WARRANTY, EXPRESS OR IMPLIED IS EXCLUDED AND DISCLAIMED, INCLUDING THE IMPLIED WARRANTIES OR MERCHANTABILITY AND OF FITNESS FOR A PARTICULAR PURPOSE. Some states do not allow limitations on implied warranties, so the above limitation my not apply to you.

#### LIABILITY LIMITED TO RETURN OF PURCHASE PRICE

IT IS AGREED THAT SELLER'S LIABILITY AND PURCHASER'S SOLE REMEDY, WHETHER IN CONTRACT, UNDER ANY WARRANTY, IN TORT (INCLUDING NEGLIGENCE), IN STRICT LIABILITY OR OTHERWISE, SHALL NOT EXCEED THE RETURN OF THE AMOUNT OF THE PURCHASE PRICE PAID BY PURCHASER, AND UNDER NO CIRCUMSTANCES SHALL SELLER BE LIABLE FOR ANY SPECIAL INCIDENTAL OR CONSEQUENTIAL DAMAGES, INCLUDING, BUT NOT LIMITED TO, PERSONAL INJURY, PROPERTY DAMAGE TO OR LOSS OF EQUIPMENT, LOST PROFITS OR REVENUE, COSTS OF RENTING REPLACE-MENTS AND OTHER ADDITIONAL EXPENSES, EVEN IF SELLER HAS BEEN ADVISED OF THE POSSIBILITY OF SUCH DAMAGES. THE PRICE STATED FOR THE EQUIPMENT IS CONSIDERATION IN LIMITING THE SELLER'S LIABILITY ND PURCHASER'S REMEDY. Some states do not allow the exclusion or limitation incidental or consequential damages, so the above limitation or exclusion may not apply to you.

#### SELLER NOT LIABLE FOR PURCHASER'S NEGLIGENCE

SELLER WILL NOT BE LIABLE FOR ANY DAMAGES, LOSSES OR EXPENSES AS A RESULT OF PURCHASER'S NEGLIGENCE, WHETHER DEEMED ACTIVE OR PASSIVE AND WHETHER OR NOT ANY SUCH NEGLIGENCE IS THE SOLE CAUSE OF ANY SUCH DAMAGE, LOSS OR EXPENSE.

#### MODEL FOR DEMONSTRATION PURPOSED ONLY

THE MODEL OR SAMPLE SHOWN BY SELLER TO BUYER IS USED FOR DEMONSTRATION PURPOSES ONLY. THERE IS NO WARRANTY THAT THE GOODS AS DELIVERED SHALL CONFORM TO THE MODEL OR SAMPLE, AND CONFORMITY OF THE GOODS TO THE MODEL OR SAMPLE IS NOT PART OF THE BASIS OF THE BARGAIN BETWEEN SELLER AND BUYER.

#### NO WARRANTY OR COMPLIANCE WITH SAFETY CODE OR REGULATION

SELLER DOES NOT WARRANT THAT ANY OF THE GOODS SOLD WILL MEET OR COMPLY WITH THE REQUIREMENTS OF ANY SAFETY CODE, BUILDING OR DWELLING CODE, OR REGULATION OF ANY STATE, MUNICIPALITY OR OTHER JURISDICTION.

#### NEVADA LAW APPLIES

SELLER AND BUYER AGREE THAT ALL ASPECTS OF THIS TRANSACTION INCLUDING THE APPLICABLE STATURE OF LIMITATIONS SHALL BE GOVERNED BY THE INTERNAL LAW OF THE STATE OR NEVADA, AND NOT THE LAWS OF CONFLICTS. This warranty gives you specific legal rights, and you may also have other rights which vary state to state.

## **STOP NOISE ACOUSTICAL** SURFACES, INC.

PAGE 8

*Celebrating Over 40 Years* – SOUNDPROOFING, ACOUSTICS, NOISE & VIBRATION SPECIALISTS! 952.448.5300 | 800.448.0121 | sales@acousticalsurfaces.com | www.acousticalsurfaces.com