

ASTM E84-01

SURFACE BURNING **CHARACTERISTICS**

2335-000-2016 Anchorage / 2334-000-2016 Open House

Report No. 16715-113883

April 4, 2003

Prepared For:

Interface Fabrics Group 120 Gilboa Street East Douglas, MA 01516, U.S.A.



Omega Point Laboratories, Inc. 16015 Shady Falls Road Elmendorf, Texas 78112-9784 (210) 635-8100 www.opl.com



ABSTRACT

Test Material: 2335-000-2016 Anchorage / 2334-000-2016 Open House

Test Standard: ASTM E84-01 Standard Test Method for SURFACE BURNING

CHARACTERISTICS OF BUILDING MATERIALS (ANSI 2.5, NFPA 255,

UBC 8-1, UL 723)

Test Date: April 4, 2003

Test Sponsor Interface Fabrics Group

Test Results: FLAME SPREAD INDEX = 0

SMOKE DEVELOPED INDEX = 55

The description of the test procedure and specimen evaluated, as well as the observations and results obtained, contained herein are true and accurate within the limits of sound engineering practice. These results are valid only for the specimen(s) tested and may not represent the performance of other specimens from the same or other production lots.

Omega Point Laboratories, Inc. authorizes the client named herein to reproduce this report only if reproduced in its entirety. The test specimen identification is as provided by the client and Omega Point Laboratories accepts no responsibility for any inaccuracies therein.

Guy A. Haby

Manager, Tunnel & Furniture Testing Services

William E. Fitch, P.E. No. 55296

Executive Vice President

Date: April 4, 2003

Date: April 4, 2003





I. INTRODUCTION

This report describes the results of the ASTM E84 Standard Test Method for SURFACE BURNING CHARACTERISTICS OF BUILDING MATERIALS (1), a method for determining the comparative surface burning behavior of building materials. This test is applicable to exposed surfaces, such as ceilings or walls, provided that the material or assembly of materials, by its own structural quality or the manner in which it is tested and intended for use, is capable of supporting itself in position or being supported during the test period.

The purpose of the method is to determine the relative burning behavior of the material by observing the flame spread along the specimen. Flame spread and smoke density developed are reported, however, there is not necessarily a relationship between these two measurements.

"The use of supporting materials on the underside of the test specimen may lower the flame spread index from that which might be obtained if the specimen could be tested without such support. This method may not be appropriate for obtaining comparative surface burning behavior of some cellular plastic materials. Testing of materials that melt, drip, or delaminate to such a degree that the continuity of the flame front is destroyed, results in low flame spread indices that do not relate directly to indices obtained by testing materials that remain in place." This test method is also published under the following designations.

ANSI 2.5 NFPA 255 UBC 8-1 (42-1) UL 723

This standard should be used to measure and describe the properties of materials, products, or assemblies in response to heat and flame under controlled laboratory conditions and should not be used to describe or appraise the fire hazard or fire risk of materials, products, or assemblies under actual fire conditions. However, results of this test may be used as elements of a fire risk assessment which takes into account all of the factors which are pertinent to an assessment of the fire hazard of a particular end use.

(1 American Society for Testing and Materials (ASTM), Committee E-5 on Fire Standards



II. PURPOSE

The ASTM E84 (25 foot tunnel) test method is intended to compare the surface flame spread and smoke developed measurements to those obtained from tests of mineral fiber cement board and select grade red oak flooring. The test specimen surface (18 inches wide and 24 feet long) is exposed to a flaming fire exposure during the 10 minute test duration, while flame spread over its surface and density of the resulting smoke are measured and recorded. Test results are presented as the computed comparisons to the standard calibration materials.

The furnace is considered under calibration when a 10 minute test of red oak decking will pass flame out the end of the tunnel in five minutes, 30 seconds, plus or minus 15 seconds. Mineral fiber cement board forms the zero point for both flame spread and smoke developed index, while the red oak flooring smoke developed index is set as 100.

III. DESCRIPTION OF TEST SPECIMENS

Specimen Identification: 2335-000-2016 Anchorage / 2334-000-2016

Open House

Date Received: 3/20/03

Date Prepared: March 20, 2003

Conditioning (73°F & 50% R.H.): 15 days

Specimen Width (in): 24 Specimen Length (ft): 24

Specimen Thickness: 0.0255-in.

Material Weight: N/A oz./sq. yd.

Total Specimen Weight: 2.9-lbs. Adhesive or coating application rate: N/A

Mounting Method:

The specimen was supported on 1/4". steel rods and 2". galvanized hexagonal wire mesh.

Specimen Description:

The specimen was described by the client as the "2335-000-2016 Anchorage / 2334-000-2016 Open House, 100% Terratex polyester panel and upholstery fabric". The testing was witnessed by Director of Technical Services, Alan Dean.



IV. TEST RESULTS

The test results, computed on the basis of observed flame front advance and electronic smoke density measurements are presented in the following table. In recognition of possible variations and limitations of the test method, the results are computed to the nearest number divisible by five, as outlined in the test method.

While no longer a part of this standard test method, the Fuel Contributed Value has been computed, and may be found on the computer printout sheet in the Appendix.

Test Specimen	Flame Spread Index	Smoke Developed
Mineral Fiber Cement Board	0	0
Red Oak Flooring	n/a	100
2335-000-2016 Anchorage /	0	55
2334-000-2016 Open House		

The data sheets are included in the Appendix. These sheets are actual print-outs of the computerized data system which monitors the ASTM E84 apparatus, and contain all calibration and specimen data needed to calculate the test results.

V. OBSERVATIONS

During the test the specimen was observed to behave in the following manner: Steady ignition began at 0:08 (min:sec). Flaming drops began to fall from the specimen at 0:09. The molten material on the tunnel floor ignited at 9:07 and small floor flame began burning. The test continued for the 10:00 duration.

After the test, the specimen was observed to be damaged as follows: The fabric was consumed and melted from 0-ft. - 8-ft. and melted from 8-ft. - 12-ft.



APPENDIX

DATA SHEETS



ASTM E84 DATA SHEETS

Client: INTERFACE FABRICS GROUP

Date: 4/4/03 Time: 8:37 PM

Test Number: 1

Project Number: 16715-113883

Operator CH/DS

Specimen ID: "2335-000-2016 ANCHORAGE / 2334-000-2016 OPEN HOUSE,

100% TERRATEX POLYESTER PANEL FABRIC". THE SPECIMEN

WAS SUPPORTED ON RODS AND WIRE.

TEST RESULTS

FLAMESPREAD INDEX: 0
SMOKE DEVELOPED INDEX: 55

SPECIMEN DATA...

Time to Ignition (sec): 11
Time to Max FS (sec): 29
Maximum FS (feet): 0.2

Time to 980 °F (sec): Never Reached

Max Temperature (°F): 519 Time to Max Temperature (sec): 590

Total Fuel Burned (cubic feet): 37.56

FS* Time Area (ft*min): 2.2

Smoke Area (%A*min): 54.6

Fuel Area (°F*min): 4688.2

Fuel Contributed Value: 0

Unrounded FSI: 1.2

CALIBRATION DATA...

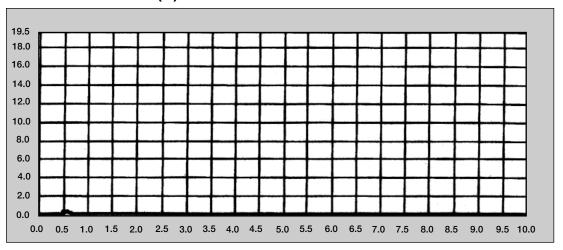
Time to Ignition of Last Red Oak (sec): 53

Red Oak Smoke Area (%A*min): 100.05 Red Oak Fuel Area (°F*min): 9713

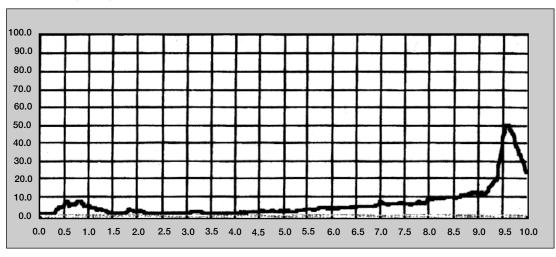
Glass Fiber Board Fuel Area (°F*min): 5051



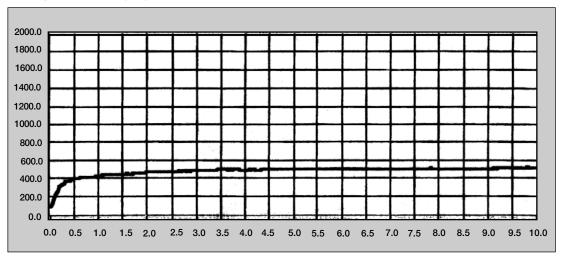
FLAME SPREAD (ft)



Smoke (%A)



Temperature (°F)



Time (min)

